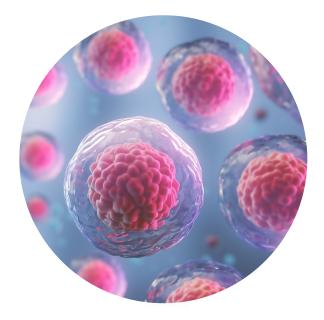




This product is for Research Use Only. This product is not approved for human or veterinary use or for use in in vitro diagnostics or clinical procedures.

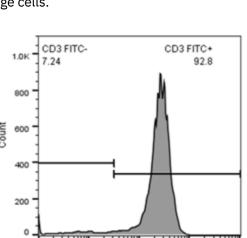






Lifeline's Human CD3+ Pan T Cells provide an ideal culture model for the study of immunology, immunotherapy, autoimmunity, cancer, cell-based therapies, and infectious diseases. Lifeline's Human CD3+ Pan T Cells are purified from leukapharesed peripheral blood using immunomagnetic negative selection.

Human CD3+ Pan T Cells are cryopreserved directly after isolation to ensure optimal phenotype and the highest viability. Our Human CD3+ Pan T Cells are quality tested via flow cytometry to ensure proper expression of multiple markers of various hematopoietic lineage cells.




FL1-H :: CD3 FITC

T Cells after purification

102

103

104



Lifeline's CD3+ Pan T Cells are

T Cells before purification

maintained in a suspension culture. CD3+ Pan T cells will not proliferate under maintenance conditions. Please refer to the respective instruction sheets for further details.

Lifeline's CD3+ Pan T Cells have not been exposed to antimicrobials or phenol red. Although antimicrobials are not required for eukaryotic cell proliferation, they are recommended to inhibit potential fungal or bacterial contamination of eukaryotic cell cultures. A vial of Gentamicin and Amphotericin B (GA <u>LS-1117</u>) is provided with the purchase of RPMI-1640 Medium Complete Kit (<u>LL-0066</u>) for your convenience.

## **CELL FEATURES:**

100

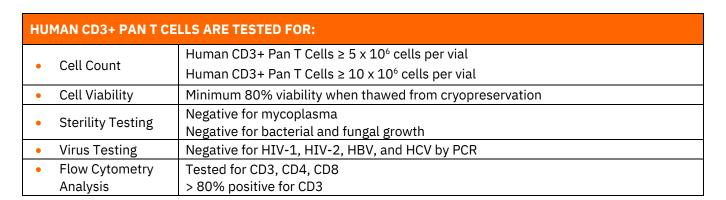
10

- Human CD3+ Pan T Cells are cryopreserved at 5 x 10<sup>6</sup> or 10 x 10<sup>6</sup> cells per vial.
- Human CD3+ Pan T Cells are extensively tested for quality and optimal performance.
- Lifeline guarantees performance and quality.



Call Lifeline Technical Service and Sales at 877.845.7787
Or visit lifelinecelltech.com for more information

Lifeline Cell Technology | 8415 Progress Drive, Suite T | Frederick, MD 21701 ©2024 Lifeline Cell Technology, an International Stem Cell Company | All Rights Reserved



Part #	Description
HC-0026	Human CD3+ Pan T Cells - 5 x 10 <sup>6</sup> cells per vial
HC-0027	Human CD3+ Pan T Cells - 10 x 10 <sup>6</sup> cells per vial
<u>LL-0066</u>	RPMI 1640 Medium Complete Kit (RPMI 1640 Basal Medium, Fetal Bovine Serum, Gentamicin and Amphotericin B)
LM-0025	RPMI 1640 Basal Medium, 100 ml
LS-1012	Fetal Bovine Serum, LS-1012, 10 ml
LS-1117	GA Antimicrobial Supplement, 1.0 mL (Gentamicin 3.0 mg/mL, Amphotericin B 1.5 μg/mL)
<u>LL-0076</u>	CD3+ Pan T Cells, 5M System Complete Kit (includes LL-0066 + HC-0026)
LL-0077	CD3+ Pan T Cells, 10M System Complete Kit (includes LL-0066 + HC-0027)

## **Quality Tested for Guaranteed Consistency and Reproducible Results**

Lifeline Cell Technology manufactures products using the highest quality raw materials and incorporates extensive quality assurance in every production run. Exacting standards and production procedures ensure consistent performance.

## The Lifeline Guarantee

Lifeline's rigorous quality control ensures sterility and performance to standardized testing criteria. Upon request, Lifeline will provide lot specific QC test results, material safety data sheets, and certificates of analysis. See complete guarantee/warranty statement at lifelinecelltech.com or contact your Lifeline representative for more information.

All donated tissues have been obtained under proper informed consent and adheres to the Declaration of Helsinki, CFR Title 21 part 1271, and HIPAA Regulations relative to obtaining and handling human tissue for Research Use.



Call Lifeline Technical Service and Sales at 877.845.7787
Or visit lifelinecelltech.com for more information

Lifeline Cell Technology | 8415 Progress Drive, Suite T | Frederick, MD 21701 ©2024 Lifeline Cell Technology, an International Stem Cell Company | All Rights Reserved



Lifeline recommends storing cryopreserved vials in liquid nitrogen vapor phase. Handle cryopreserved vials with caution. Always wear eye protection and gloves when working with cell cultures. Aseptically vent any liquid nitrogen from cryopreserved vials by carefully loosening the vial cap in a biosafety cabinet prior to thawing the vials in a water bath. If vials must be stored in liquid phase, the vials should be transferred to vapor phase storage or -80°C for up to 24 hours prior to being thawed.

